


Inkjet Printing



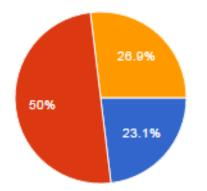




carmelo.demaria@centropiaggio.unipi.it

⁺ Question 1 – 14/10/2015

The weight of 7 meters PLA filament (diameter 3 mm) is

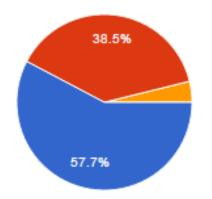


less than 100 g 6	23.1%
between 100g and 150 g 13	50%
more than 150 g 7	26.9%

⁺ Question 2 – 14/10/2015

How many meters of PLA (diameter 3 mm) I need To print a full density 5cm-side cube?

less than 10	15	57.7%
between 10 and 20	10	38.5%
more than 20	1	3.8%



⁺ Question time



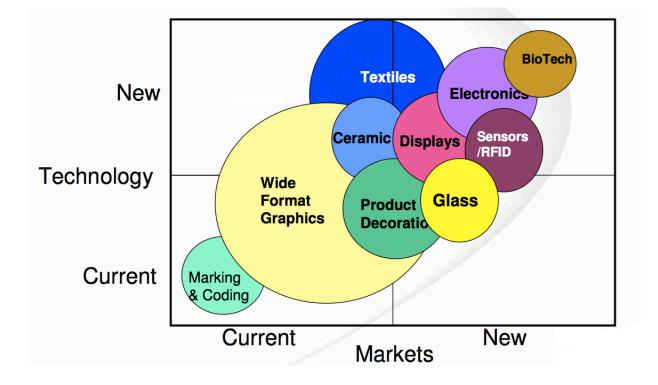
http://goo.gl/forms/ciDL8ZWF0I

+ Ink-jet technology

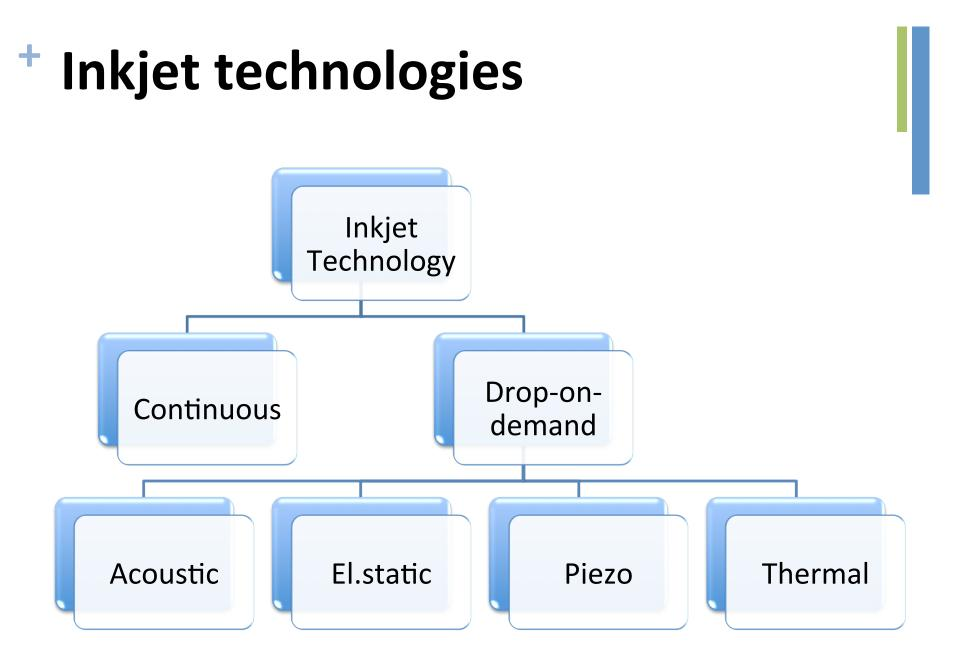
 The ink-jet technology is a contact free dot matrix printing procedure. Ink is issued from a small aperture directly onto a specific position on a medium



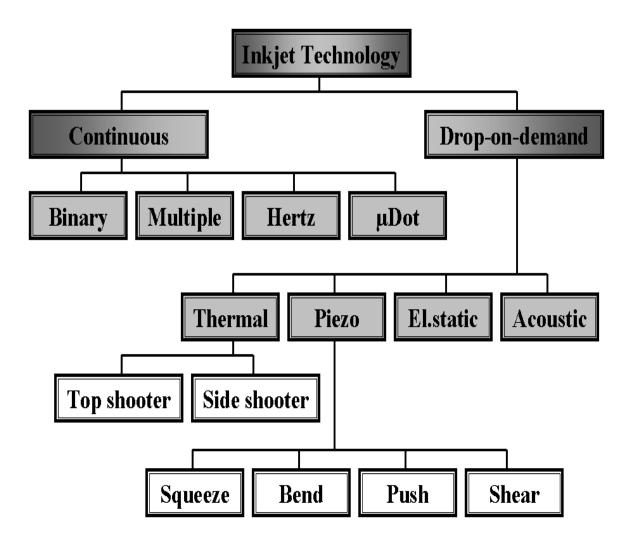
Inkjet technology



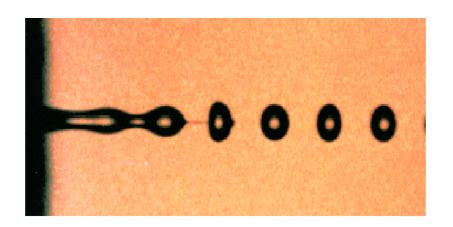
X. Wang. Nanotech Conference & Expo 2009, Houston, TX, (2009)



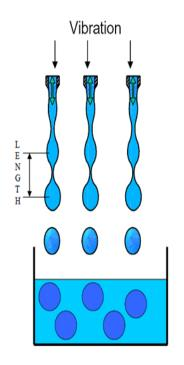
+ Mechanisms of drop formation



- Plateau-Rayleigh instability
 - A falling stream of fluid breaks up into smaller drops (the liquid is unstable)
 - When a jet is thin enough, the effect of gravity is negligible compared to surface energy
 - The jet changes its shape to reduce the total surface energy
 - Liquid flow sets the time.

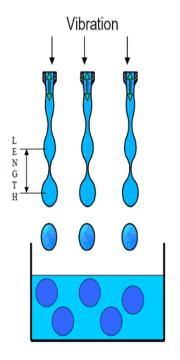


- Minimum of surface energy
- Varicose perturbation (unstable system)
- No constant radius of curvature
- Time and length scale
- Drop radius

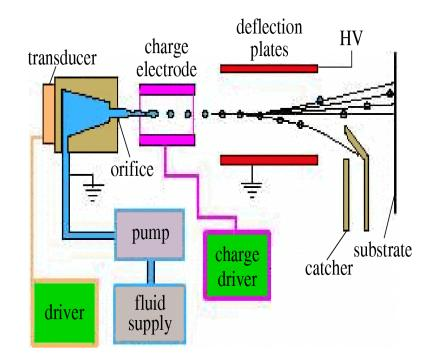


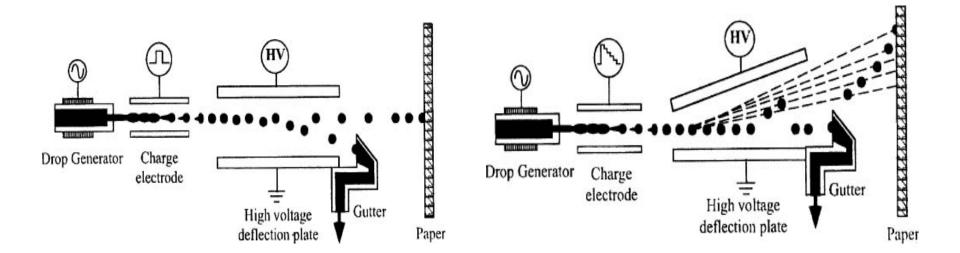
• Mathematical modelling

$$\begin{split} L_{crit} &= f\left(\rho, R, U_{jet}, \gamma\right) \\ \frac{L_{crit}}{R} &= 2.74 \left[U \left(\frac{\rho R}{\gamma}\right)^{\frac{1}{2}} \right] \\ T_{crit} &= 2.74 \left(\frac{\rho R^3}{\gamma}\right)^{\frac{1}{2}} \\ \frac{R'}{R_0} \approx \left(\frac{\pi}{0.697}\right)^{\frac{1}{2}} \approx 2.1 \end{split}$$



- Dedicated charging of droplets
- Recirculation by deflection in transversal electrical field



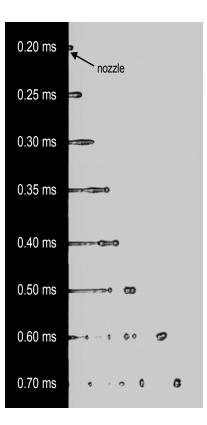


- Binary deflection
 - Uncharged droples dispended on substrate
 - Charged droplets recirculate

- Multiple deflection
 - Uncharged droplets recirculated by gutter
 - Charged droplets deflected according to q/m ration
 - 2-dimensional writing of small areas with single nozzle

• Droplet delivery

- Emission of cylindrical plug from orifice
- Stimulated break-off (induced varicosity)
- Charging by passing electric field (ring or tunnel)
- Orifice diameter 50-80 um
- Droplet size ≅ 120 um (volume 4fl 1pl)
- Droplet frequencies in order of 100 kHz
- Frequently satellite droples formed

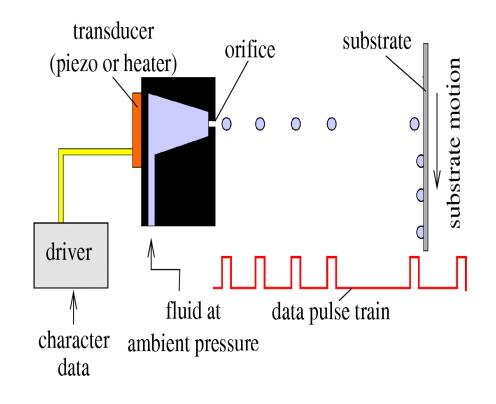


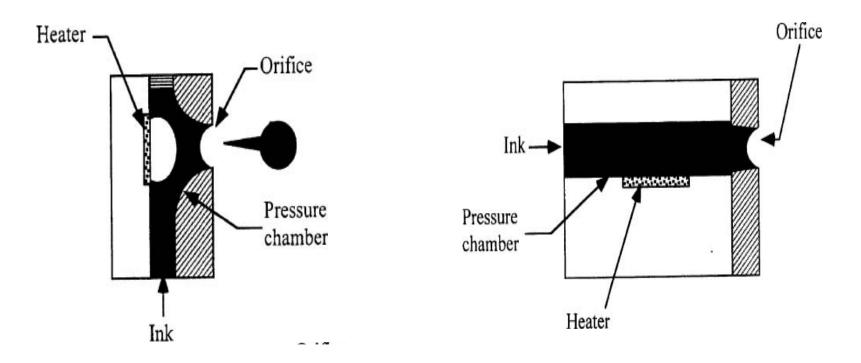
- Drawbacks
 - Complex recirculation
 - Deflection according to charge-to-mass ratio (limited accuracy)
 - Restriction to conducting ink formulas
 - Low quality
- Application
- Industrial small-character printing (SCP)
 - Zanasi
 - http://www.youtube.com/watch?v=BZfjcNDj4uY

DROP ON DEMAND (DOD)

+ Drop On Demand (DoD)

- Mechanism of droplet formation:
 - <u>Thermal</u>
 - <u>Piezo-electric</u>
 - Electrostatic
 - Acoustic

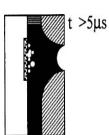


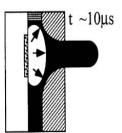


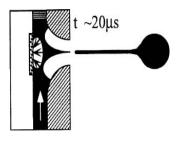
- Roof shooter
 - Heater above orifice (HP, Lexmark, Olivetti)

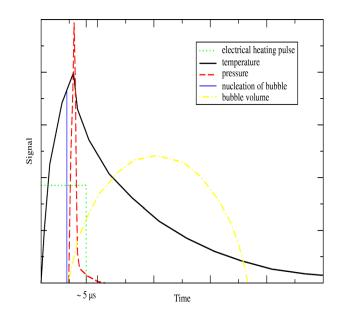
- Side shoother
 - Heater lateral to horifice (Canon and Xerox)


- Phase of droplet formation
- Heating
 - Overheated ink (over the spinodal limit, around 300°C for water)
 - At 300°C: nucleation of bubble
- Expansion
 - Ejection of ink
 - Parallel to bubble expansion
- Droplet formation
 - Collapsing vapour bubble
 - Retraction of bulk ink
 - Refilling of cavity (80-200 us, speed critical step)











- Example: nozzle of DJ 850C color printhead
- Roof shooter
- 6000 droplets a 32 pl per second (cycle time 170 us)
- Widht and height of ink channel on um range
- Critical produciton parameters
 - Dimensional stability
 - Precision
 - Uniformity of nozzles
- Drop performance
 - Frequency
 - Volume
 - Speed



• A case of study

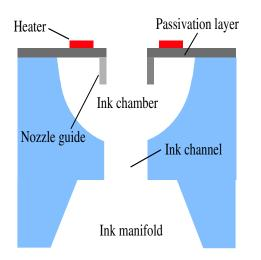
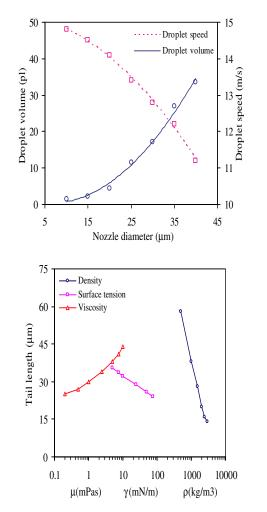
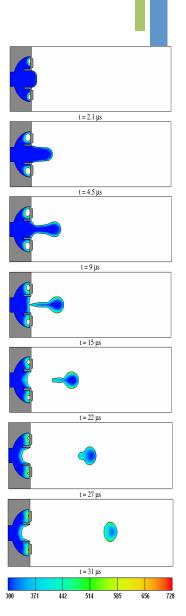


Figure 1. A cross-sectional view of the inkjet print head.

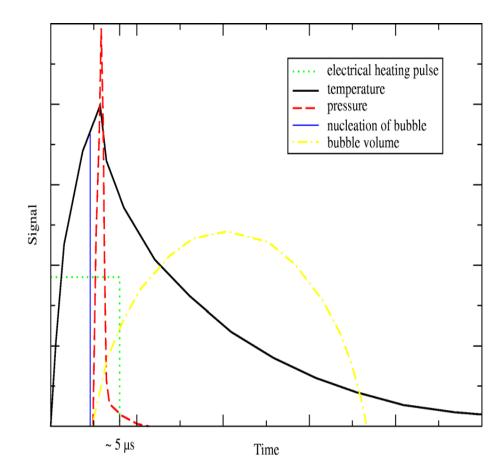




Droplet ejection performance of a monolithic thermal inkjet print head - 2007 J. Micromech. Microeng. 17 1420

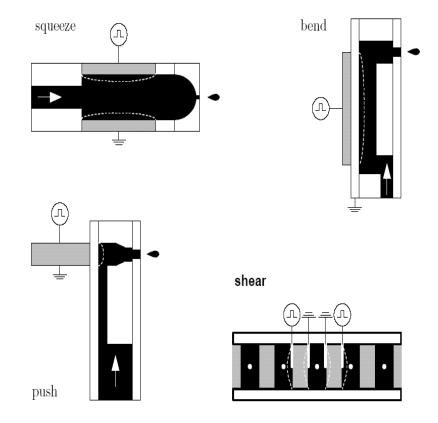
+ Exercise

• Estimate the penetration depth of the temperature into a drop during thermal inkjet printer.

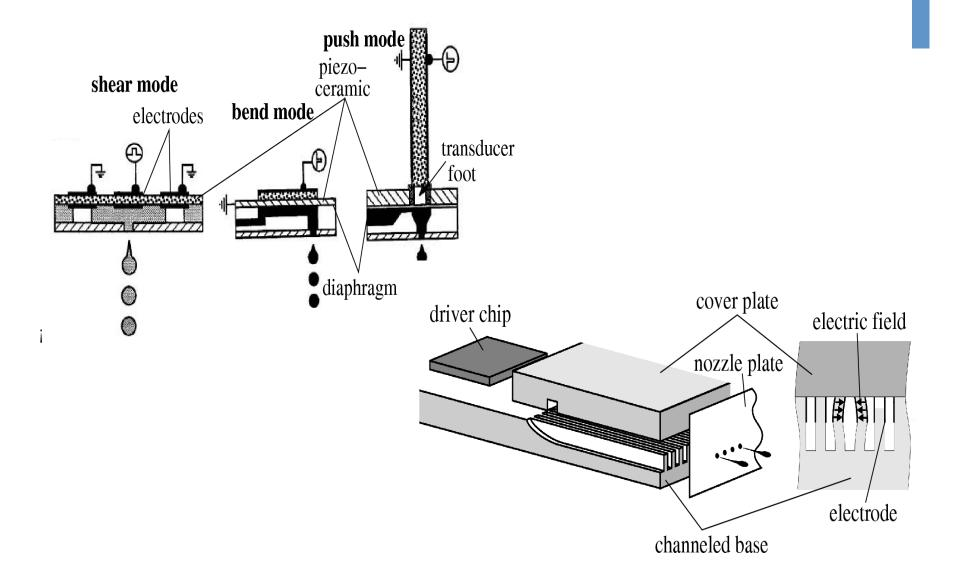


+ DOP – piezo-electric IJ

- Deformation of piezo-ceramics
- Change in volume
- Pressure wave propagates to nozzle
- Deflection of piezo-ceramics in submicrometric range
- Piezo-element has to be much larger than orifice
- Main problem: miniaturization



+ DOP – piezo-electric IJ

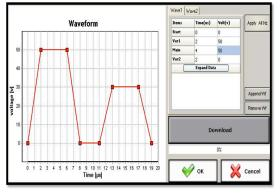


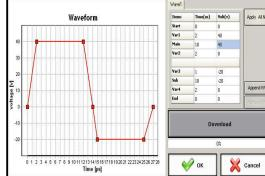
+ DOP – piezo-electric IJ


- OmniJet 100 samsung cartridges
- Signal waveform










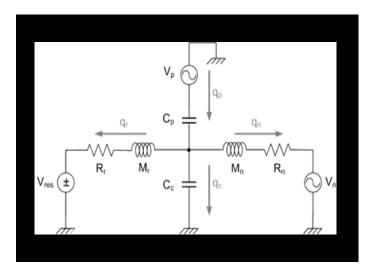


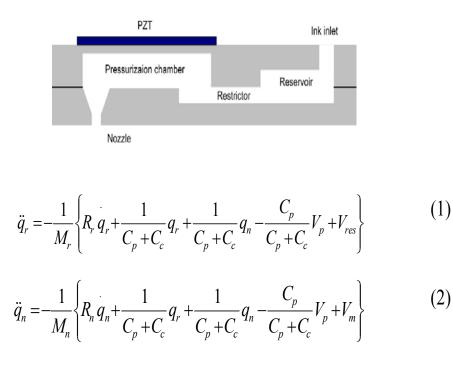


	SPECIFICATION
Number of Nozzles	16 nozzles
Nozzle Spacing	508 um (50 DPI, single row)
Driving voltage	< 100V
Jetting frequency	up to 30 kHz
Droplet volume	1, 5 & 30 pL (3 types)
Operating temp,	< 50 °C
Reservoir capacity	5 mL
Size (W×L×H)	39 mm × 16 mm × 56 mm

+ DoD – piezo-electric IJ


- Lumped model
- Electromechanic modelling (Maxwell Approach)

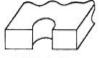




+ Nozzle design

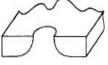
- Geometry parameters of nozzle
 - Diameter
 - Depth
- Effect on droplets
 - Volume
 - Speed
 - Deflection angle
- Effect on ink supply (refilling)
 - Capillary forces
- Fabrication tolerances limit picture quality
- Fabrication of orifice plates
 - Laser-ablation in polyimide, especially for small nozzles (10 pl, 20 um)
 - Nickel-electroplating
 - Electro-discharge machining (EDM)
 - Micro-punching
 - Micro pressing





Electroplated Ni-nozzle

Cylindrical orifice (Tektronix, Sharp)



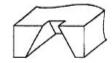
Convergent orifice (HP, Dataproducts)



Tapered orifice (Canon)

Tapered with cylindrical exit orifice (Seiko-Epson)

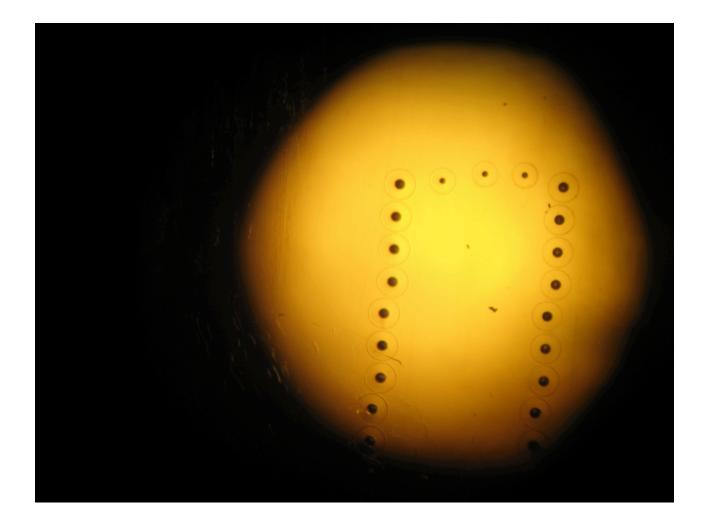




Triangle orifice (Xerox)

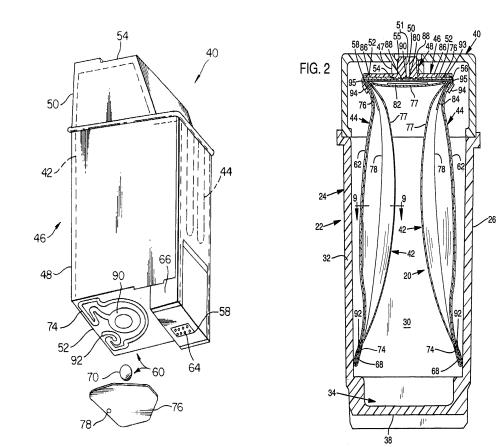
Square orifice (IBM)

* Nozzle design



+ Cartridge Design

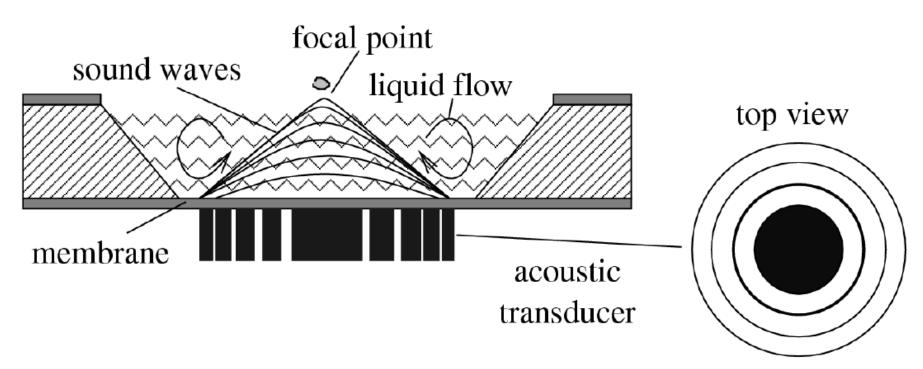
- HP cartridge
 - Bubble generator
 - Accumulator



OTHER TYPES

+ Ultrasonic droplet generation

- Acoustic transducer
- Constructive interference of waves
 - Similar to Fresnel lens



+ Valve jet

- Non-contact principle
 - Drop-on-demand
 - Often confused with impulse jet
- Working principle
 - Ink held under pressure
 - Dynamic opening of valve
 - Micro-electromechanical
- Spraying of fine jet

+ Valve jet



Initial position	NC (Normally closed)
Shot size	From 3 nl
Viscosity range	0.5 – 10,000 mPas (thixotropic)
Accuracy	<pre>> 97 % (Dispensing tolerance < 3 %)</pre>
Frequency	Up to 280 shots/sec (Hz)
Fluid pressure	0.2 to 6 bar (up to 100 bar)
Operating medium	dry compressed air, oil-free, filtered (filter unit 40 μm)
Operating pressure	4 to 8 bar
Switching time	Starting at 2 ms
Electrical input	24 V, PLC compatible
Service life	> 100,000,000 cycles
Weight	270 g
Ambient temperature	-5 to +40 °C
Actuator	Electropneumatic
Construction	Robust industrial design, class II equipment, splashproof in accordance with IP 65